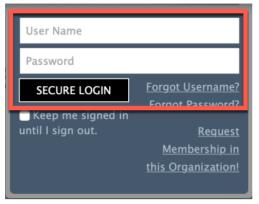


Classroom Dashboard Instructional Media - Instructors

TABLE OF CONTENTS

Ι.		Login to Private Home Page	2
п.		Classroom Dashboard	
	A.	Instructor/Parent/Student View	2
III.		Class Home Page	3
IV.		Instructional Media	3
v.		Add New Media	3
VI.		Add to Calendar	5
VII		Adding Resources	5
	A.	Class Resources	5
	В.	Assignment Resources	6

I. Log into your **private** homepage



II. Click on **Classes** on the top navigational link if you are not already seeing your Classroom Dashboard.



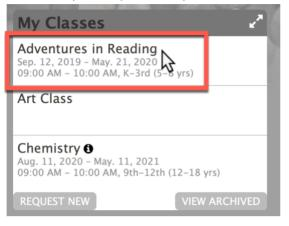
A. You will be able to choose which dashboard to view (Parent / Instructor / Child) by clicking on the drop-down menu.

Assignnments	~*	Instructional Media	×*	My Classes	/ 2	
ADVENTURES IN READING Read chapter 10–11 Due: 4/15/2020 11:55PM		ADVENTURES IN READING Welcome to My YouTube Posted: 3/26/2020 11:30AM		Adventures in Reading Sep. 12, 2019 - May. 21, 7 20 09:00 AM - 10:00 AM, W. Jrd (5-	-8 yrs)	
CHEMISTRY Module 1 Reading Assignment Due: 4/17/2020 11:55PM		ADVENTURES IN READING Zoom Class Posted: 3/27/2020 10:00AM	Darant \	Art Class		
CHEMISTRY Lab 1.2b Due: 4/20/2020 11:55PM	ADVENTURES IN READING Intro to Reading Scheduled: 3/27/2020 02:00PM		Instructor View - Jane Austin Child View - Fred Austin Child View - Sean Austin Child View - Sally Austin Child View - Dean Austin Child View - Lilly Austin			

HSL-2020-3-30 v1

PAGE 2 of 7

III. Click on the class of your choice on the My Classes widget. There is also an Instructional Media widget available for the Dashboard. If you do not see this widget on your Classroom Dashboard please speak with your admin to add this widget.



IV. You will now be on your Class Home Page. Scroll down a bit until you see the tab labeled Instructional Media and click on it.

C Assignments C Inst	ructional Media 🖉 Attendance	Assessments 🖻 G	rades		
	N3			O Add	New Medi
online class	3/19/2020 10:00AM				
Welcome to My YouTube	3/26/2020 11:30AM				
Zoom Class	3/27/2020 10:00AM				
Intro to Reading	3/27/2020 02:00PM	É			
Reading Together	3/30/2020 10:00AM	Ê			
Intro to Reading #2	4/6/2020 12:00PM	(
Reading with Me	4/13/2020 10:00AM	Ĥ			

V. Click on Add New Media.

C Assignments C In	structional Media	🛱 Attendance	Series Assessments	🞓 Grades		
					bbA 🖸	New Medi
					Archi	Email
online class	3/19/2020 10:00	AM				
Welcome to My YouTube	3/26/2020 11:30/	AM				
Zoom Class	3/27/2020 10:00	AM				
Intro to Reading	3/27/2020 02:00	PM	(
Reading Together	3/30/2020 10:00	AM	(
Intro to Reading #2	4/6/2020 12:00P	M	÷	■K		
Reading with Me	4/13/2020 10:00	AM	(+)			

Fill the form out accordingly:

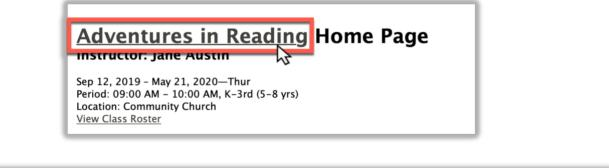
Adventures in Readin	g	
* Media Name		
URL for Live Feed		
http://		
URL for Archived Ver	sion	
http://		
Scheduled/Posted D	ate	
mm/dd/yyyy		
Scheduled/Posted Ti	AM ᅌ	
mm/dd/yyyy		
Description		

- 1. Media name name of your video/live stream class
- 2. URL for Live feed this will come from whichever service you are using to do a live online class (example: GoToMeeting, Zoom, etc.)
- 3. URL for Archived Version if you already have a video created (zoom, GotoMeeting, YouTube, Dropbox, etc.) place the URL address here provided by your provider.
- 4. Scheduled Posted Date This date is for the event of the live feed. If you are just posting an already recorded video, use today's date or whichever date you want them to watch it on.
- **5. Scheduled/Posted Time** What time is your live video occurring? This is not a required field and can be left blank for pre-recorded videos.
- 6. Hidden from Children Until The media will be hidden from the parent/students view until the date of entry. You may choose to leave this blank and the media will be visible.
- 7. Description A description of the online class/video
- 8. Click Add Media to save.

VI. Back under the Instructional Media is an Add to calendar column – This feature will allow you to add an upcoming live stream video to your personal calendar. Clicking on this icon will give you a drop-down menu for various online calendars. Choose the calendar of your choice to add this event.

C Assignments	C Instruc	ctional Media	🖄 Atten	dance	🗹 Assessments	F	Grades		
								Add	New Media
Media			d/Posted						Email
online class		3/19/2020 10:0	MA00						
Welcome to My YouT	<u>Fube</u>	3/26/2020 11:3	MAO						
Zoom Class		3/27/2020 10:0	MAO						
Intro to Reading		3/27/2020 02:0	00PM						
Reading Together		3/30/2020 10:0	MAO						
Intro to Reading #2		4/6/2020 12:00	PM		2 🖄 🔪				
									Х
Add to Your Cal	lendar:								
Apple C	Google	Office 365	Outlook	Outlook	com Yahoo	D			
Reading with Me		4/13/2020 10:0	MA00		Ě.				

- VII. **Note:** This new feature does not replace the following features but enhances your ability to organized and a place for your instructional media when meeting in person with your class is interrupted.
 - A. Class Resources –You can click on the title of the class from their Class Home Page and add resources to the Class Home Page like: Syllabus, Class Supplies, etc.



	Edit Class – Adventures in Reading								
l	General Info	Registration	Finance	Resources	Grading	Assessments		2	
l	Currently, there	are none on reco	rd.						Add Resource

B. Assignment Resources – By editing/creating an assignment, you can add videos and links that pertain to the individual assignments by clicking on the Resources tab.

ľ	Assignments	Instructional Media	🛱 Attendance	☑ Assessments	🔁 Grades		
						O Add New	/ Assignment
				Due Date	Child Uploads	Points	Email
•	CURRENT (1 ASS	IGNMENT)					
	Homework: Read	chapter 10-11		4/15 11:55pm	0 Children	5 Possible	
C	PAST (11 ASSIGN	MENTS)					

Add Assignment

← To Class Home Page

General Settings	
* Class	
Adventures in Reading	٥
* Assignment Name	
Reading #1	
Hidden from Children Until	
mm/dd/yyyy	**
Description	
	1,
* Category	4
	ADD CATEGORY
	ADD CATEGORY
Homework	ADD CATEGORY
Homework	
Homework Possible Points	
Homework Possible Points Due Date mm/dd/yyyy	٢
Homework Possible Points Due Date	٢

Close

Assignment successfully added!

Reading #1 - Add Resource

* indicates a required field	_
* Resource Label	
Provide URL	
http://www	
- OR -	
File (allowed extensions: csv, doc, docx, dot, gif, heic, heif, Choose File no file selected	tm, html, jpg, m4a,
SAVE SAVE & ADD	-